


NECTOR | NECTOR M Series

TE Internal #: 293688-3 Standard Circular Connectors, Wire-to-Panel, 5 Position, Wire & Cable, Power & Signal, Panel Mount, PA, C Polarization Code, PA, NECTOR M Series

View on TE.com >

Connectors > Circular Connectors > Standard Circular Connectors



Connector System: Wire-to-Panel

Number of Positions: 5

Sealable: No

Connector & Contact Terminates To: Wire & Cable

Contact Current Rating (Max): 20 A

Features



Product Type Features

Product Type	Housing
Prewired	No
Connector Product Type	Housing
Connector System	Wire-to-Panel
Sealable	No
Connector & Contact Terminates To	Wire & Cable
Circular Connector Type	Plug
Shell Type	Plastic
Configuration Features	
Keying	С
Number of Positions	5
Number of Power Positions	5
Contacts Preloaded	No
Electrical Characteristics	

293688-3

Standard Circular Connectors, Wire-to-Panel, 5 Position, Wire & Cable, Power & Signal, Panel Mount, PA, C Polarization Code, PA, NECTOR M Series



Operating Voltage	400 VAC
Body Features	
Weight	11.15 g[.02 lb]
Shell Base Material	PA
Circular Connector Insulation Material Type	PA
Hermetically Sealed	No
Contact Features	
Contact Current Rating (Max)	20 A
Reverse Gender	No
Circular Connector Contact Type	Pin
Termination Features	
Termination Method to Wire & Cable	Crimp
Mechanical Attachment	
Connector Mounting Type	Panel Mount
Polarization Code	С
Mating Alignment Type	Keyed
Mating Retention	Without

Housing Features

Alignment Keyed	Clocking
Dimensions	
Wire Size	1.5 – 2.5 mm²
Usage Conditions	
Operating Temperature Range	-40 – 85 °C[-40 – 185 °F]
Operation/Application	
Circuit Application	Power & Signal
Shielded	No
Packaging Features	
Packaging Quantity	125

Product Compliance

For compliance documentation, visit the product page on TE.com>

C For support call+1 800 522 6752

293688-3

Standard Circular Connectors, Wire-to-Panel, 5 Position, Wire & Cable, Power & Signal, Panel Mount, PA, C Polarization Code, PA, NECTOR M Series



EU RoHS Directive 2011/65/EU	Compliant
EU ELV Directive 2000/53/EC	Compliant
China RoHS 2 Directive MIIT Order No 32, 2016	No Restricted Materials Above Threshold
EU REACH Regulation (EC) No. 1907/2006	Current ECHA Candidate List: JUNE 2022 (224) Candidate List Declared Against: JUNE 2022 (224) Does not contain REACH SVHC
Halogen Content	Low Halogen - Br, Cl, F, I < 900 ppm per homogenous material. Also BFR/CFR/PVC Free
Solder Process Capability	Not reviewed for solder process capability

Product Compliance Disclaimer

This information is provided based on reasonable inquiry of our suppliers and represents our current actual knowledge based on the information they provided. This information is subject to change. The part numbers that TE has identified as EU RoHS compliant have a maximum concentration of 0.1% by weight in homogenous materials for lead, hexavalent chromium, mercury, PBB, PBDE, DBP, BBP, DEHP, DIBP, and 0.01% for cadmium, or qualify for an exemption to these limits as defined in the Annexes of Directive 2011/65/EU (RoHS2). Finished electrical and electronic equipment products will be CE marked as required by Directive 2011/65/EU. Components may not be CE marked. Additionally, the part numbers that TE has identified as EU ELV compliant have a maximum concentration of 0.1% by weight in homogenous materials for lead, hexavalent chromium, and mercury, and 0.01% for cadmium, or qualify for an exemption to these limits as defined in the Annexes of Directive 2000/53/EC (ELV). Regarding the REACH Regulation, the information TE provides on SVHC in articles for this part number is based on the latest European Chemicals Agency (ECHA) 'Guidance on requirements for substances in articles' posted at this URL: https://echa.europa.eu/guidance-documents/guidance-on-reach

Compatible Parts


TE Part # 1-293688-3 NECTOR M PIN HSG PANEL MOUNT 5P CODE C	

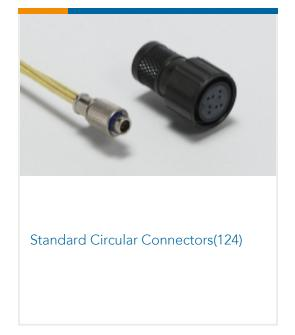
Also in the Series | NECTOR M Series

293688-3

Standard Circular Connectors, Wire-to-Panel, 5 Position, Wire & Cable, Power & Signal, Panel Mount, PA, C Polarization Code, PA, NECTOR M Series







Documents

Product Drawings NECTOR M PIN HSG PANEL MOUNT 5P CODE C

English

CAD Files 3D PDF

3D

Customer View Model

ENG_CVM_CVM_293688-3_A_c-293688-3-a.2d_dxf.zip

English

Customer View Model

ENG_CVM_CVM_293688-3_A_c-293688-3-a.3d_igs.zip

English

Customer View Model

ENG_CVM_CVM_293688-3_A_c-293688-3-a.3d_stp.zip

English

By downloading the CAD file I accept and agree to the Terms and Conditions of use

Product Specifications Application Specification

English

Agency Approvals Agency Approval Document

English